www.sbc-support.com



PCD2.K551

Relay interface module for 8 transistor outputs, with LEDs

Relay interface to PCD2/3.A460 with 8 plug-in relays. The logical state of the relay is displayed with a LED:

Relay switched on LED on

Relay switched off LED off

PCD end: 16-pole ribbon connector I/O

(or 12 screw terminals J1)

Process end: 24 screw terminals 0.5...1.5 mm² Switching capacity of the changeover contacts:

10 A / 250 VAC or 10 A / 24 VDC (ohmic)

Mechanical data

Diameter of the screw terminals: M 2.6 mm Starting torque: 0.4 Nm

Pre-assembled system cables and terminal adapter modules support the fast integration of the integration of the Saia PCD® I/O modules into the switch cabinet. I/O modules with ribbon connections, in particular, can be installed quickly and easily in the switch cabinet. The modules with terminals can also be connected to the adapters using traditional stranded wires.

The adapters either are available for galvanic separation of the outputs with relays or as simple I/O adapters with voltage distribution.


To facilitate and speed up the installation of controllers, various adapters are available that can be connected direct to the Saia PCD® I/O modules via system cables.

Data for relay type G2RL-1 (extracted from manufacturer's data sheet):


	Value
Input voltage	24 VDC
Input current	31 mA
Max. switching voltage	440 VAC / 300 VDC
Nominal current	12 A
Max. load with $\cos \varphi = 1$	3000 VA (AC) / 360 W (DC)
Max. load with $\cos \varphi = 0.4$	1250 VA (AC) / 150 W (DC)
Min. load	100 mA / 5 VDC
Switch-on delay ton	max. 15 ms
Switch-off delay toff	max. 5 ms
Contact coil isolation	5 kVAC
Isolation between contacts	1 kVAC
Mech. lifetime (relays) Electr. lifetime (relays)	20×10^6 cycles 50,000 cycles at 12 A/250 VAC, cos φ = 1
Max. switching cycles, mechanical: electrical:	18,000 cycles/hour 1800 cycles/hour at nominal load
Ambient temperature	-40°C + 85°C

Type and item number:

Relay interface: PCD2.K551 with 8 G2RL-1 relays and LEDs
Relays: G2RL-1, 24DC (OMRON) 91E025849
Spring clip: EMR/15 91E025914

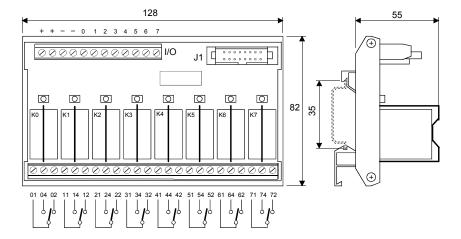


Example with PCD2.K551:



Colour coding and pin configuration:

J1	I/O
2	7
4	6
6	5
8	4
10	3
12	2
14	1
16	0
1/3/5/7	_
9/11/13/15	L/+





Installation instructions

For reasons of safety it is not permissible to connect low voltages (up to 50 V) and higher voltages (50...250 V) to the same module.

If a Saia PCD® module is connected to a higher voltage (50...250 V), approved components for this voltage must be used for all elements that are electrically connected to the system.

Using higher voltage (50...250 V), all connections to the relay contacts must be connected on the same circuit, i.e. in such a way that they are all protected against one AC phase by one common fuse. Each load circuit may also be protected individually.



I/O modules and I/O terminal blocks may only be plugged in and removed when the Saia PCD® and the external +24 V are disconnected from the power supply.



 ${\sf EAC\ Mark\ of\ Conformity\ for\ Machinery\ Exports\ to\ Russia,\ Kazakhstan\ or\ Belarus.}$

Ordering information

Туре	Short description	Description	Weight
PCD2.K551	Adapter relay interface	Relay interface module for 8 transistor outputs, with LEDs; PCD side: 16-pole ribbon connector Process side: 2 × 6 screw terminals	100 g

Accessories

Туре	Short description	Description	Weight
PCD2.K241	Plug-in system cables for PCD2 I/O modules	Plug-in system cable for 2 terminal adapters PCD2.K51x or relay interface PCD2.K55x. Sheathed, half-round cable, length 1.0 m (type D); PCD side: 34-pole ribbon cable connector Process side: two 16-pole ribbon cable connectors	120 g
PCD2.K242	Plug-in system cables for PCD2 I/O modules	Plug-in system cable for 2 terminal adapters PCD2.K51x or relay interface PCD2.K55x. Sheathed, half-round cable, length 2.0 m (type D); PCD side: 34-pole ribbon cable connector Process side: two 16-pole ribbon cable connectors	200 g

Saia-Burgess Controls AG

Bahnhofstrasse 18 | 3280 Murten, Switzerland T +41 26 580 30 00 | F +41 26 580 34 99 www.saia-pcd.com

 $support@saia-pcd.com \mid www.sbc-support.com\\$