


PCD3.E613

8 digital inputs, 48 VDC, 9 ms, electrically isolated, source- or sinkoperation



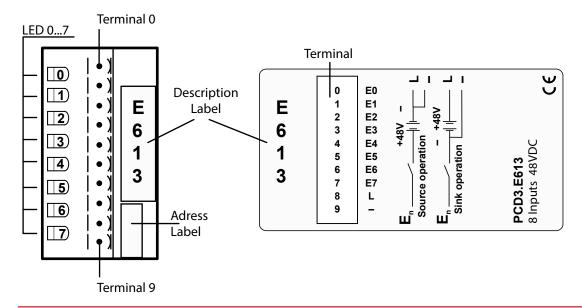
Input module for source or sink operation with 8 inputs, electrically isolated by optocoupler. Suitable for most electronic and electromechanical switching elements at 48 VDC.

Technical data	
Number of inputs	8 electrically isolated by optocoupler, source or sink operation, all inputs to the model in the same phase, the channels are not isolated from each other
Input voltage	48 VDC (30 60 VDC) smoothed or pulsed
Supply voltage - for source operation - for sink operation	min. 30 VDC min. 36 VDC
Input current at input voltage 48 VDC - for source operation: - for sink operation:	2 mA 1.5 mA
Input delay - off > on - on > off	9 ms 9 ms
Resistance to interference acc. to IEC 801-4	4 kV under direct coupling 2 kV under capacitive coupling (whole trunk group)
Isolation voltage: - Electrical isolated - Optocoupler	1 000 VAC, 1 min. 2,5 kV
Consommation interne - à partir du bus +5 V - à partir du bus V+	1 24 mA, typical 12 mA 0 mA
External current consumption	max. 40 mA (source operation) max. 18 mA (sink operation)
Terminals	Plug-in I/O spring terminal block, 10-pole up to 2.5 mm², labelled 0 to 9, connector type A



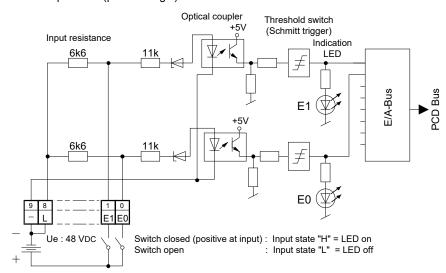
PCD3.E613

LEDs and connection terminals

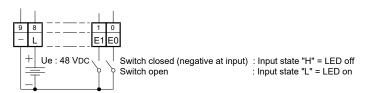


Input circuits and terminal designation

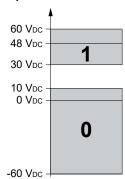
Source operation (positive logic):



Sink operation (negative logic):



Input level



Watchdog: This module can be used on all base addresses; there is no interaction with the watchdog on the CPUs.

I/O modules and I/O terminal blocks may only be plugged in and removed when the Control Edge PCD and the external +24 V are disconnected from the power supply.

The channels are not isolated from each other.







4 405 4954 0

Order details				
Туре	Short description	Description	Weight	
PCD3.E613	8 digital inputs module with galvanic isolation, 48 VDC, 9 ms	Digital input module, 8 inputs, 48 VDC, with galvanic isolation, source and sink operation, 9 ms input delay connection with pluggable spring terminals, plug-in type A included	80 g	

Order details accessories				
Туре	Short description	Description	Weight	
4 405 4954 0	Plug-in, type A	Plug-in I/O spring terminal block, 10-pole up to 2.5 mm², labelled 0 to 9, connector type A	15 g	



ATTENTION

These devices must only be installed by a professional electrician, otherwise there is the risk of fire or the risk of an electric shock.



WARNING

Product is not intended to be used in safety critical applications, using it in safety critical applications is unsafe.



WARNING - Safety

The unit is not suitable for the explosion-proof areas and the areas of use excluded in EN61010 Part 1.



WARNING - Safety

Check compliance with nominal voltage before commissioning the device (see type label).

Check that connection cables are free from damage and that, when wiring up the device, they are not connected to voltage.

Do not use a damaged device!



NOTE

In order to avoid moisture in the device due to condensate build-up, acclimatise the device at room temperature for about half an hour before connecting.



CLEANING

The device can be cleaned in dead state with a dry cloth or cloth soaked in soap solution.

Do not use caustic or solvent-containing substances for cleaning.



MAINTENANCE

These devices are maintenance-free. If damaged during, no repairs should be undertaken by the user.



GUARANTEE

Opening the module invalidates the guarantee.

Observe this instructions (data sheet) and keep them in a safe place.

Pass on the instructions (data sheet) to any future user.



WEEE Directive 2012/19/EC Waste Electrical and Electronic Equipment directive

The product should not be disposed of with other household waste. Check for the nearest authorized collection centers or authorized recyclers. The correct disposal of end-of-life equipment will help prevent potential negative consequences for the environment and human health.



EAC Mark of Conformity for Machinery Exports to Russia, Kazakhstan or Belarus.

Honeywell Process Solutions

Honeywell

Sales and Service

For application assistance, current specifications, pricing, or name of the nearest Authorized Distributor, contact one of the offices below.

ASIA PACIFIC

Honeywell Process Solutions,

(TAC) hfs-tac-support@honeywell.com

Australia

Honeywell Limited

Phone: +(61) 7-3846 1255 FAX: +(61) 7-3840 6481

Toll Free 1300-36-39-36

Toll Free Fax:

1300-36-04-70

China – PRC - Shanghai

Honeywell China Inc. Phone: (86-21) 5257-4568 Fax: (86-21) 6237-2826

Singapore

Honeywell Pte Ltd. Phone: +(65) 6580 3278 Fax: +(65) 6445-3033

South Korea

Honeywell Korea Co Ltd Phone: +(822) 799 6114 Fax: +(822) 792 9015 EMEA

Honeywell Process Solutions, Phone: +80012026455 or

+44 (0)1344 656000

Email: (Sales)

FP-Sales-Apps@Honeywell.com

or

(TAC) hfs-tac-support@honeywell.com

AMERICA'S

Honeywell Process Solutions, Phone: (TAC) 1-800-423-9883 or

215/641-3610

(Sales) 1-800-343-0228

Email: (Sales)

FP-Sales-Apps@Honeywell.com

or

(TAC) hfs-tac-support@honeywell.com

Honeywell

WARRANTY/REMEDY

Honeywell warrants goods of its manufacture as being free of defective materials and faulty workmanship. Contact your local sales office for warranty information. If warranted goods are returned to Honeywell during the period of coverage, Honeywell will repair or replace without charge those items it finds defective. The foregoing is Buyer's sole remedy and is **in lieu of all other warranties**, **expressed or implied**, **including those of merchantability and fitness for a particular purpose**. Specifications may change without notice. The information we supply is believed to be accurate and reliable as of this printing. However, we assume no responsibility for its use.

While we provide application assistance personally, through our literature and the Honeywell web site, it is up to the customer to determine the suitability of the product in the application.

Specifications are subject to change without notice.

For more information

Learn more about ControlEdge PCD, visit our website www.honeywellprocess.com/ControlEdgePCD or contact your Honeywell account manager.

Honeywell Process Solutions

2101 CityWest Blvd, Houston TX 77042 Honeywell House, Skimped Hill Lane

Bracknell, Berkshire, England RG12 1EB UK ©2020 Honeywell International Inc.

Building #1, 555 Huanke Road,

Zhangjiang Hi-Tech Industrial Park, Pudong New Area, Shanghai 201203 Document No.: 51-52-03-71

Rev.3.0 June 2020

4